





Scissors
Paste, or woodwork glue
Stencil pen, or bodkin
Ruler

Scissors line
Mountain fold
Valley fold
Glue spot
Put glue on the back
Parts No.

- The Assembly instructions are divided into three blocks: A (head), B (body), and C (legs). Follow the instructions for each block to assemble your toy poodle.
- ★marks a basic assembly technique that remains the same regardless of the part. Instructions are printed only for the first instance.

## <Caution>

- % Keep scissors and glue away from small children.
- \* Be careful not to cut your fingers when using scissors.

- Height: No more than 28cm
- Weight: Approximately 2 to 4kg
- Origin: Central Europe
- Personality: Clever, friendly and cheerful

Poodles have a curious and lively personality, but they are also shy and like to be pampered.

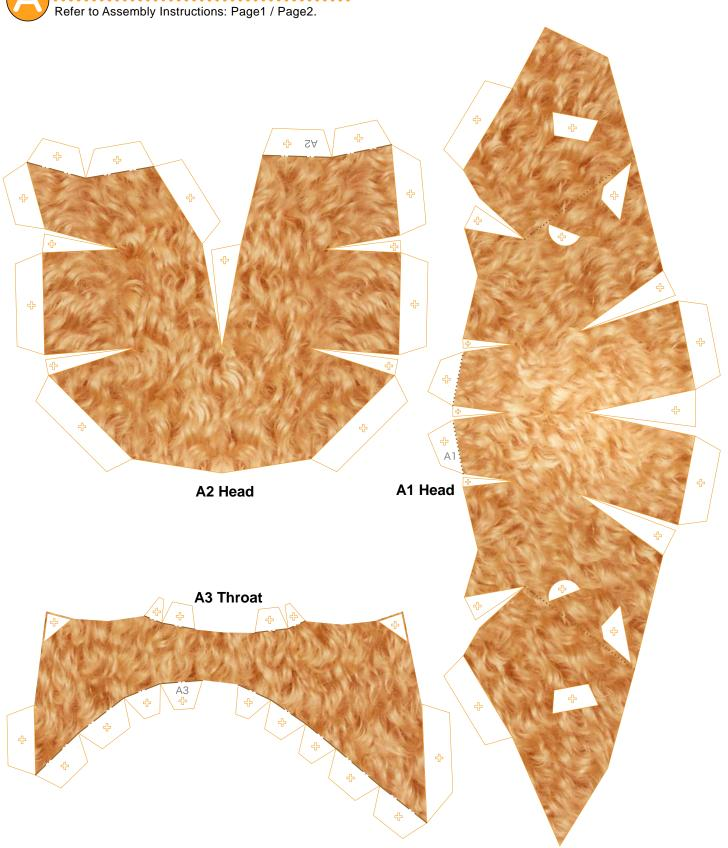
Due to their smartness, poodles are used as narcotics search dogs while in France they are also used as truffle sniffers. They are divided into standard, medium, minitiaure and toy poodles depending on their size. Around the 15th Century, they were used for carrying water fowl and for hunting in and around water. The poodle's distinctive appearance of shaved fur apart from the heart area protects the heart and gives agility in cold water. Nowadays, poodles are shaved in various styles for fashion purposes.

This papercraft model recreates the smallest type "toy" poodle in teddy bear style.





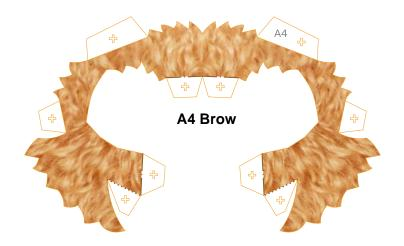


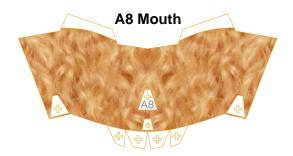




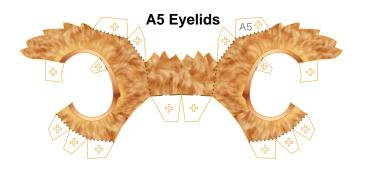


Refer to Assembly Instructions: Page2.







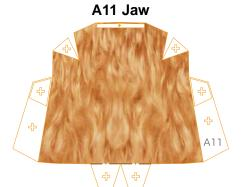








A6 Left eye














## A15 Fur around the mouth




A17 Fur around the mouth

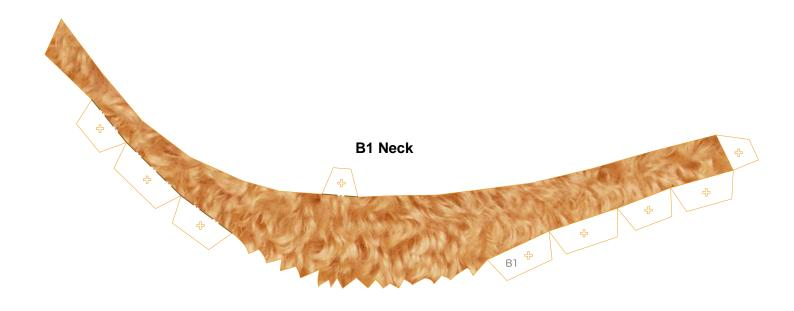
A16 Fur around the mouth

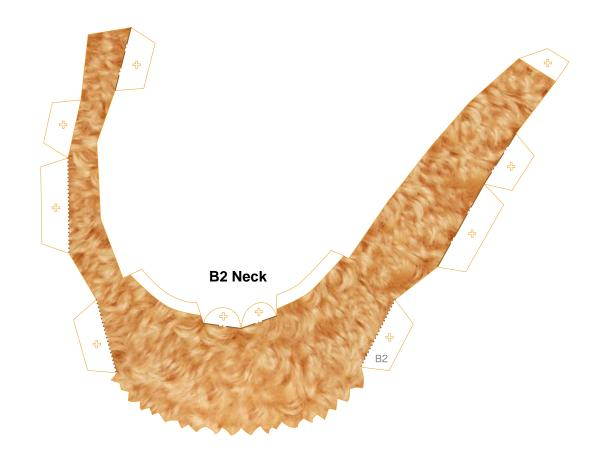


A18 Fur around the mouth



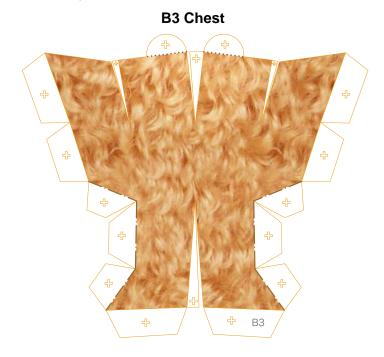








Refer to Assembly Instructions: Page3.









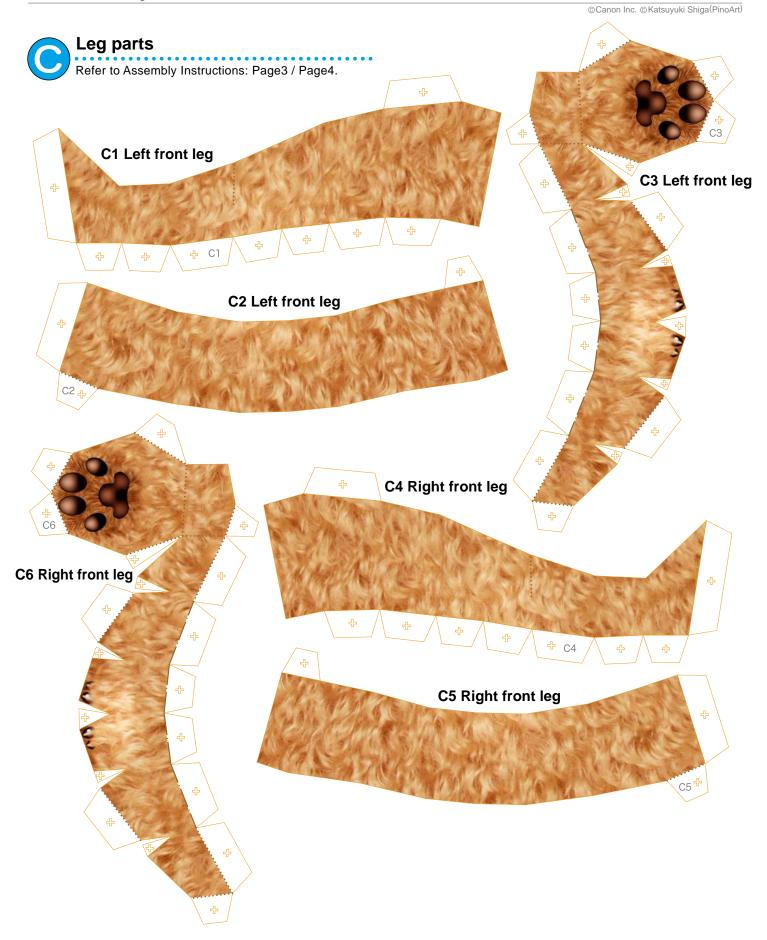
Refer to Assembly Instructions: Page3.

## B7 Back



B8 Belly









Refer to Assembly Instructions: Page4.



